







### CONTENTS

- STANDARD FEATURES
- CONSOLE & ACCESSORIES
- SEATING & ACCESSORIES
- STEERING SYSTEM
- FUEL SYSTEM
- TUBE ACCESSORIES
- HULL & DECK ACCESSORIES
- NAVIGATION FRAMES
- ELECTRICS
- ELECTRONICS
- TRAILERS
- ENGINE INSTALLATIONS

# STANDARD FEATURES



Mini double 'D' outer tube rubbing strake



Raised bow stowage locker with two handled access hatch (5.0m only)



External moulded grab handles x 4 (Positioned at bow and rear of tubes)



External Life lines mounted on safety line holders

#### CONSOLE & ACCESSORIES



Professional pedestal console with deck compartment (Requires jockey seat, see options).



Two person sports jockey console. Supplied with raised battery shelf, smoked perspex windscreen and deck level portable fuel tank storage. Optional 70 litre fuel tank \*Excludes windscreen



One person standard jockey console. Supplied with raised battery shelf and deck level portable fuel tank storage.

Optional 70 litre fuel tank \*Excludes windscreen



Two person standard jockey console. Supplied with raised battery shelf and deck level portable fuel tank storage.

Optional 70 litre fuel tank



One person sports jockey console. Supplied with raised battery shelf, smoked perspex windscreeen and deck level portable fuel tank storage. Optional 53 litre fuel tank



Smoked Perspex windscreen



Horseshoe grab rail
Available in stainless steel or black semi gloss finish
aluminium



Optional side cut out for portable fuel tank. Available on all jockey consoles



Grab rail straight, stainless steel 22cm



Upgrade to Winged back cushion with side supports.

#### SEATING OPTIONS



One person jockey console with underside storage. External flanges as standard.



Two person standard jockey console with underside storage. External flanges as standard.



Bench seat, two person with fixed back rest & twin stowage compartmnets



Bow cushion with side tube mounted grab loops

# FUEL SYSTEMS



25 Litre portable removable fuel tank



Under console, heavy duty reinforced plastic 70 litres
\*Suitable for one person standard, two person standard
and two person sports consoles



Under console, heavy duty reinforced plastic 53 litres \*Suitable for one person sports console

#### TUBE ACCESSORIES



Bow jame cleat, vertical D strake & internal U bolt



D profile rubbing strake – upgrade from standard outer mini double 'D' strake



D profile strake verticial at bow



Double skin tube top protection on tube straights, positioned inside front and rear life lines



Grab handles, hypalon fabric (Supplied as pair)



Grab handles, moulded rubber (Supplied as pair)



Life lines, internally mounted on rear straights of tubes, 2 loops each side



Name badge, hypalon letters mounted on reinforced backing



Seat wear patches, 50cm x 40cm Available in Anti-slip or hypalon



Seat wear patches, 23cm x 38cm Available in Anti-slip or hypalon



Reinforced bow.

Additional strake above and below standard



Two tone Hypalon tubes

### **HULL & DECK ACCESSORIES**



Matting, treadmaster anti-slip diamon design Pattern varies dependant on deck layout and requirements



Sampson post with underside bracing Available in stainless steel or black semi-gloss aluminium




Keelguard bow protection, positionef from underside U bolt 1.5m length



Tow post, tripod with underside bracing Available in stainless steel or black semi-gloss aluminium



Lifting points, heavy duty - 4 off
Suitable for crane lifting \*Excludes lifting strop



Dive cylinder rack 4/6 bottles Available in stainless steel

### NAVIGATION FRAMES



2" Stainless tube single navigation frame Suitable for single motor Available in stainless steel or black semi-gloss aluminium



Self-Righting frame (Aluminium) with inflation bag, cylinder, valise & fiting head



2" Stainless tube single wide navigation frame Suitable for single motor with auxillary Available in stainless steel or black semi-gloss aluminium



Dry boxes holders with watertight storage box – 2 off



2" Stainless tube double navigation frame with high ski/ tow point. Suitable for single motor Available in stainless steel or black semi-gloss aluminium

Flag holder


### **ELECTRICS**



12 volt power socket with plug or twin USB socket



Switch panel, fused waterproof with twin bus bars (Required for electric items)



Navigation lights LED Port, starboard & all round achor light



LED spot deck light



Bilge pump, manual/semi automatic with independent console mounted switch

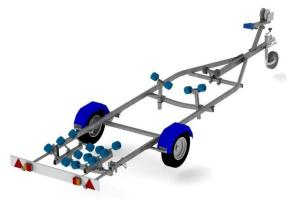


Waterproof search light, handheld (requires 12 volt power socket)


### **ELECTRICS**



N3-750R Unbraked trailer Suitable for 4.0-4.3m RIBS \*Subject to final specification



N4-750R Unbraked trailer Suitable for 4.5-5.0m RIBS \*Subject to final specification



Trailer lighting board \*Supplied as standard with all trailers



Spare wheel & bracket

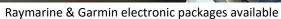


Trailer straps
\*Supplied as standard with all trailers

# **ELECTRONICS**









### OUTBOARD INSTALLATIONS



