







# CONTENTS

- STANDARD FEATURES
- CONSOLE & ACCESSORIES
- SEATING & ACCESSORIES
- STEERING SYSTEM
- FUEL SYSTEM
- TUBE ACCESSORIES
- HULL & DECK ACCESSORIES
- NAVIGATION FRAMES
- ELECTRICS
- ELECTRONICS
- TRAILERS
- ENGINE INSTALLATIONS

#### STANDARD FEATURES



'D' Profile outer tube rubbing strake



Raised bow stowage locker with two handled access hatch



External moulded grab handles x 4 (Positioned at bow and rear of tubes)



Double D strake vertical at bow



External Life lines mounted on safety line holders

### **CONSOLE & ACCESSORIES**



Professional pedestal console with deck compartment (Requires jockey seat, see options).



One person standard jockey console. Supplied with raised battery shelf and deck level portable fuel tank storage. Optional 70 litre fuel tank \*Excludes windscreen



One person sports jockey console. Supplied with raised battery shelf, smoked perspex windscreeen and deck level portable fuel tank storage. Optional 53 litre fuel tank



Two person sports jockey console. Supplied with raised battery shelf, smoked perspex windscreen and deck level portable fuel tank storage. Optional 70 litre fuel tank \*Excludes windscreen



Two person standard jockey console. Supplied with raised battery shelf and deck level portable fuel tank storage. Optional 70 litre fuel tank



Deluxe pedestal, low level compartment & front straight grab rail (no tank option)



Professional pedestal console with deck compartment (Requires jockey seat, see options).




Smoked Perspex windscreen



Dual commercial twin helm steering console with deck storage compartment, low screen, over the top & passenger



Horseshoe grab rail Available in stainless steel or black semi gloss finish aluminium



Dual commercial twin helm steering console with deck storage compartment, front twin person seat, low screen, over the top & passenger grab rail.



Grab rail, straight stainless steel 22cm



Upgrade to Winged back cushion with side supports.



Optional side cut out for portable fuel tank. Available on all jockey consoles

### SEATING OPTIONS



One person jockey console with underside storage. External flanges as standard.



Two person standard jockey console with underside storage. External flanges as standard.



One person professional seat with underside storage. Suitable for side by side deck arrangement. Extenal flanges as standard. Supplied with tombstone back rest as standard



Two person professional seat with individual back rests, underside storage. Suitable for side by side deck arrangement. Extenal flanges as standard



Bench seat, two person with fixed back rest & twin stowage compartment



Bow cushion with side tube mounted grab loops

#### FUEL SYSTEMS



25 Litre portable removable fuel tank





Under console, heavy duty reinforced plastic 70 litres \*Suitable for one person standard, two person standard and two person sports consoles

Under console, heavy duty reinforced plastic 53 litres \*Suitable for one person sports console

#### **TUBE ACCESSORIES**



Bow jam cleat, vertical D strake & internal U bolt



Double D profile rubbing strake



Triple rubbing strake (Flat strake protection above and below standard strake)



Double skin tube top protection on tube straights, positioned inside front and rear life lines



Grab handles, hypalon fabric (Supplied as pair)



Grab handles, moulded rubber (Supplied as pair)



Life lines, internally mounted on rear straights of tubes, 2 loops each side



Name badge, hypalon letters mounted on reinforced backing



Seat wear patches, 50cm x 40cm Available in Anti-slip or hypalon



Seat wear patches, 23cm x 38cm Available in Anti-slip or hypalon



Reinforced bow. Additional strake above and below standard



Two tone Hypalon tubes

# HULL & DECK ACCESSORIES



Matting, treadmaster anti-slip diamon design Pattern varies dependant on deck layout and requirements



Keelguard bow protection, positioned from underside U bolt 1.5m length



Sampson post with underside bracing Available in stainless steel or black semi-gloss aluminium



Tow post, tripod with underside bracing Available in stainless steel or black semi-gloss aluminium



Lifting points, heavy duty - 4 off Suitable for crane lifting \*Excludes lifting strop



Dive cylinder rack 4/6 bottles Available in stainless steel


# NAVIGATION FRAMES



2" Stainless tube single navigation frame Suitable for single motor Available in stainless steel or black semi-gloss aluminium



2" Stainless tube single wide navigation frame Suitable for single motor with auxillary Available in stainless steel or black semi-gloss aluminium



2" Stainless tube double navigation frame with high ski/ tow point. Suitable for single motor Available in stainless steel or black semi-gloss aluminium



Self-Righting frame (Aluminium) with inflation bag, cylinder, valise & fiting head



Dry boxes holders with watertight storage box – 2 off

Flag holder

### ELECTRICS



12 volt power socket with plug or twin USB socket



Switch panel, fused waterproof with twin bus bars (Required for electric items)




LED spot deck light



Bilge pump, manual/semi automatic with independent console mounted switch




Waterproof search light, handheld (requires 12 volt power socket)



Navigation lights LED Port, starboard & all round achor light

#### ELECTRICS







Snipe Y4.5-1300, Y5-1500, Y6-1800 \*Subject to final specification Trailer lighting board \*Supplied as standard with all trailers Trailer straps \*Supplied as standard with all trailers




Spare wheel & bracket

# ELECTRONICS





Raymarine & Garmin electronic packages available



#### **OUTBOARD INSTALLATIONS**



